# **ASPIM ESG 1**

30 Apr 2024



### **Objectives and policy**

The Portfolio aims to provide capital growth and income by investing in a diversified range of assets and markets worldwide. The Portfolio is benchmarked against the IA Mixed Investment 0-35% Shares sector.

### Portfolio characteristics

Comparator benchmark	IA Mixed Investment 0-35% Shares
Investment Time Horizon	10-15 years. Minimum suggested investment term is five years.
Ongoing costs*	0.53%
MiFID cost	0.01%
Historical yield	2.09%
Total number of holdings (ex cash)	16
Launch Date	01 Jan 2020

### Investment team









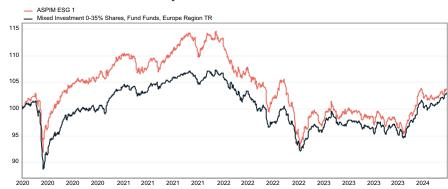
Ratings & awards







## Performance since inception %

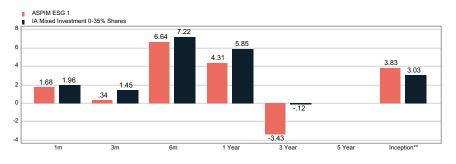


Source: FactSet

Discrete Performance %	Mar 23 to Mar 24	Mar 22 to Mar 23	Mar 21 to Mar 22	Mar 20 to Mar 21	Mar 19 to Mar 20	
ASPIM ESG 1	4.31	-7.49	0.08	10.83	-2.93	
Mixed Investment 0-35% Shares, Fund Funds, Europe Region TR	5.84	-5.84	0.21	12.22	-3.54	

Source: FactSet

# Performance summary %



Source: FactSet

# Top 5 contributors over 1 year %

Model Security Name	Contribution To Return
5 Highest	3.64
AMUNDI Index MSCI USA SRI PAB	1.29
Rathbone Ethical Bond	0.78
Vanguard Global Bond Index	0.62
Royal London Ethical Bond	0.60
Janus Henderson Global Sustainable Equity	0.35

# Top 5 detractors over 1 year %

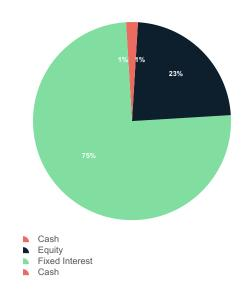
Model Security Name	Contribution To Return
5 Lowest	-0.18
iShares UK Gilts All Stocks Index (UK)	
AMUNDI Index MSCI Pacific ex Japan SRI PAB	
AMUNDI Index US Corp SRI	-0.01
L&G All Stocks Gilt Index Trust	-0.07
Jupiter Ecology	-0.10

Source: FactSet

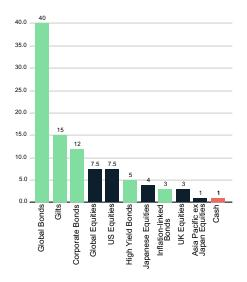
Past performance is not a guide to future performance. The value of investments and any income from them can fall, this may in part be due to currency exchange rate fluctuations. Investors may get back less than invested.

Chart data correct as of 30 Apr 2024

### Asset allocation %



### Sector breakdown %



### Portfolio holdings and sector breakdown %

Model Security Name	ASPIM Sector	Port. Weight
abrdn Global Government Bond Tracker	Global Bonds	20.00
abrdn Short Dated Global Inflation-Linked Bond Tracker	Inflation-linked Bonds	3.00
AMUNDI Index MSCI Japan SRI PAB	Japanese Equities	4.00
AMUNDI Index MSCI Pacific ex Japan SRI PAB	Asia Pacific ex Japan Equities	1.00
AMUNDI Index MSCI USA SRI PAB	US Equities	7.50
BlueBay Global High Yield ESG Bond	High Yield Bonds	5.00
Cash	Cash	1.00
iShares UK Gilts All Stocks Index (UK)	Gilts	7.50
Janus Henderson Global Sustainable Equity	Global Equities	2.50
L&G All Stocks Gilt Index Trust	Gilts	7.50
Rathbone Ethical Bond	Corporate Bonds	6.00
Royal London Ethical Bond	Corporate Bonds	6.00
Royal London Global Sustainable Equity	Global Equities	2.50
Royal London Short Term Money Market	Cash	1.00
Royal London Sustainable Leaders Trust	UK Equities	3.00
Vanguard ESG Developed World All Cap Equity Index	Global Equities	2.50
Vanguard Global Bond Index	Global Bonds	20.00

#### Important information and risk warnings

\*The ongoing cost figure represents the cost of the management of the portfolio including underlying fund ongoing charges and discretionary management charge. Funds can also experience other costs associated with trading the underlying securities which may be disclosed separately on valuations. These are estimates however and no additional fee is earned in association with these charges. The source of this data is FactSet.

#### Key risks

It is the responsibility of the adviser to select the correct model appropriate for the client's time horizon and objective. Financial advisers must satisfy themselves that the funds' current asset allocations reflect the risk/return expectations of the funds when mapped. Albemarle's model portfolios are mapped against a selection of third-party risk profiling tools to aid advisers as part of suitability assessments for clients. The methodology and results of third-party risk profiling tools are not undertaken by Albemarle Street Partners.

#### Low Risk

This would be appropriate for an investor who is willing to take limited risk, where capital preservation is at the forefront of the investment strategy. The investor is willing to accept modest fluctuations in the value of their portfolio over the long-term.

© 2024 ASPIM All Rights Reserved. For the avoidance of doubt the discretionary fund manager of this portfolio is Atlantic House Investments Limited \*The ongoing cost figure represents the cost of the management of the portfolio including underlying fund ongoing charges and discretionary management charge. Funds can also experience other costs associated with trading the underlying securities which may be disclosed separately on valuations. These are estimates however and no additional fee is earned in association with these charges. The source of this data is Factset. Fund performance is calculated bid to bid net of all charges with income reinvested at the payment date. The source for the performance data from inception until 1st October 2023 is Bloomberg, with anything following this date provided by Factset. Past performance is not a guide to future performance. The value of investments and any income from them can fall and you may get back less than you invested. (1) The information, data, analyses, and opinions contained herein (2) include the proprietary information of Albemarle Street Partners, (3) may not be copied or redistributed without prior permission (4) do not constitute investment advice offered by Albemarle Street Partners or any associated parties (5) are provided solely for informational purposes and therefore are not an offer to buy or sell a security, and (6) are not warranted to be correct, complete, or accurate. Albemarle Street Partners shall not be responsible for any trading decisions, damages, or other losses resulting from, or related to, this information, data, analyses, or opinions or their use. (7) is intended for use by professional investors only. (8) @Albemarle Street Partners 2024. All rights reserved. Albemarle Street Partners is a trading name of Atlantic House Investments Limited (AHI). AHI is a Private Limited Company registered in England and Wales. Registration Number: 11962808. Registered Office address: One Eleven, Edmund Street, Birmingham, West Midlands, B3 2HJ. Auth